Appendices & Further Information: The Values of Geothermal Energy

A Discussion of the Benefits Geothermal Power Provides to the Future U.S. Power System













Appendices & Further Information

The following paper was prepared by Aspen Environmental Group and provided to Ormat Technologies. The paper does not express the opinions of Geothermal Energy Association, Geothermal Resources Council, or the authors. It is cited often throughout the paper and was therefore deemed necessary to be included as an appendix and resource for the interested public. Ormat Technologies granted permission for Geothermal Energy Association and Geothermal Resource Council to include "The Value of Geothermal Energy Generation Attributes," as an appendix to this report. The report is not the work of the Geothermal Energy Association or the Geothermal Resources Council but the work of Carl Linvill, John Candelaria and Catherine Elder of the Aspen Environmental Group. The Value of Geothermal Energy Generation Attributes:



Aspen Report to Ormat Technologies

Carl Linvill, John Candelaria and Catherine Elder

Aspen Environmental Group



February 2013

Executive Summary

The Public Utilities Regulatory Policies Act (PURPA) in 1978 established a market for geothermal energy that led to rapid growth of the industry through the 1980s and into the early 1990s. Geothermal energy generation became the largest non-hydro power source of renewable energy in California during this period. While PURPA was beneficial to the geothermal industry, the PURPA contracting mechanism led to some misconceptions that persist to this day. PURPA implemented a compensation mechanism that led geothermal developers to focus on geothermal project's base-load generation capabilities. Changing electric system needs and improvements in geothermal generation technology currently allow geothermal projects to be designed to meet the needs of today. For example, geothermal projects can ramp up and ramp down electricity generation output quickly so geothermal projects can provide flexibility and ancillary services to serve some of the vital needs confronting entities such as the California Independent System Operator (CAISO).

Unfortunately, geothermal energy is underutilized and under-procured today for two reasons. First, the misconception that geothermal energy can only provide base-load service is prevalent and utilities, regulators, system operators and even some geothermal developers have been slow to recognize the full suite of generation attributes that geothermal possesses. Second, renewable energy procurement processes have tended to compare renewable energy resource alternatives against one another on a cost per kilowatt-hour basis without considering the attributes that competing technologies offer or the full range of system costs that the competing technologies impose.

Most geothermal energy projects in operation today were developed to serve as base-load generation and serve today as base-load generation. Therefore it is not surprising that the myth that geothermal energy projects can only serve a base-load function persists. Aspen worked with Ormat Technologies, Inc. engineers to produce Appendix 1 to this report that seeks to dispel that myth. Appendix 1 shows that modern geothermal facilities can have all the benefits of base-load generation if one chooses to operate a project as base-load. However, unlike other base-load sources like coal fired and nuclear generation, geothermal generators can ramp generation output down very quickly and they can also resume full generation capacity very quickly. Appendix 1 further demonstrates that geothermal units need not be relegated to base-load operation exclusively. Geothermal generation can be built to



provide Ancillary Services and can serve as a flexible generation source. Contracting mechanisms could be envisioned to maximize the value of a geothermal generation project by tapping the project for its highest value use as system conditions change. Given the electricity system challenges the utility industry faces today, it is a pity that geothermal projects are underutilized and under-procured.

The procurement processes used in the western United States and the renewable energy project valuation methodologies utilized in those processes is the second reason that geothermal energy is underutilized and under-procured. The failure of geothermal energy projects to compete in recent renewable energy solicitations is partly due to an evaluation process that unduly focuses on the simple cost per kilowatt-hour of energy sales and unduly minimizes resource integration cost issues. While it should be acknowledged that geothermal projects have disadvantages relative to other technologies that explain some of the difficulty faced by the industry, the fact remains that geothermal projects have attributes that are currently ignored. Geothermal resources are currently at a disadvantage because:

- Geothermal resources have positive attributes that are not counted in their favor; and,
- Geothermal resources avoid costs incurred by several other renewable technologies that are not explicitly counted either in geothermal projects favor or against those competing technologies that impose extra costs.

Geothermal energy projects can provide base-load electricity services and they can also be built to provide flexible electricity services. Geothermal projects can actually be custom built to provide the services of greatest need to the procuring entity and thus geothermal projects can provide highest value of service tailored to the operating environment and operational needs of the utility or reliability organization. The fact that geothermal energy can be used predominantly as a base-load facility but can be called upon to provide high value services in times of critical need means that geothermal energy projects possess significant option value.

Geothermal projects also avoid system costs that some competing generation technologies impose. For example, as variable generation market penetration increases, variable generation resources will require additional infrastructure or additional flexible generation resources to ensure system reliability is maintained. While significant effort is underway to transition the electric system to a much more flexible and robust electric system so that the costs of integrating large quantities can be mitigated, the fact is that today the system is not flexible or robust enough to handle large penetrations of variable



generation without significant, incremental system expenses. Further, it should be noted that the need for a more robust and flexible system is partly driven by the transition toward high penetrations of variable generation. Therefore, from a procurement perspective, it seems fair that some version of "cost causers pay" is appropriate and the costs of transitioning the system should be reflected in the costs of those resources that are driving the need for system investments. The paper shows that avoided integration cost, avoided transmission cost and avoided gas system cost are each relevant in arriving at a robust value and cost comparison among renewable energy and conventional energy resources in competitive solicitation processes.

Geothermal energy is an underutilized and under-procured resource in western energy markets and ultimately consumers are paying extra for unbalanced generation portfolios. Giving the consumer the best value for her investment dollar will require that procurement processes be fixed. Fixing procurement will require two simple steps. First, the full value of all attributes offered by geothermal resources should be included in energy resource cost comparisons. Second, all of the costs avoided by geothermal projects should either be counted as an added value provided by geothermal projects or should be counted against projects that impose system costs.



Introduction

For the last three decades geothermal energy developers have focused on selling geothermal energy as a base-load product into renewable energy solicitations. The qualifying facility designation under PURPA (1978) created a market for base-load geothermal energy in the 1980s and into the 1990s through the Standard Offer #4 contracting opportunity. After a hiatus that lasted nearly a decade, Renewable Portfolio Standards (RPS) in California, Nevada and elsewhere in the western United States offered a new market for geothermal energy over the last decade. Geothermal energy generation projects enjoyed success in initial RPS solicitations but have faced difficulties competing against wind and solar projects in more recent solicitations.

Failure to compete in recent solicitations is partly due to an evaluation process endorsed by Public Utilities Commissions that unduly focuses on energy sales and unduly minimizes resource integration issues. Geothermal resources are at a disadvantage in these solicitations because geothermal resources have attributes and avoid costs that are not explicitly valued. The principal cost avoided by geothermal projects stem from the fact that geothermal generation is a resource that can deliver on a firm schedule and thus does not require additional reserve resources. In contrast, variable generation resources require additional flexible generation to ensure reliable delivery to meet a defined profile. Thus geothermal resources avoid the cost that a variable generation resource would require. The principal attributes that add value to some geothermal projects are the flexible dispatch and regulation capabilities that geothermal facilities possess in varying degrees based on the resource as well as the technology deployed at the facility. Flexible dispatch and regulation capabilities are becoming increasingly valuable as the proportion of load met by variable generation resources increases and the proportion of load served by base-load resources declines. These geothermal attributes have increasing value that should be recognized and compensated in RPS bid evaluations as well as in the resulting contracts.

In California the problems associated with acquiring renewable energy on a least cost per kWh basis are becoming manifest. Greater reliance upon intermittent energy sources is contributing to changes in aggregate system net demand as well as changes in the profile of available supply. The California Independent System Operator (CAISO) studies of system needs indicate that higher penetrations of solar will substantially reduce afternoon demand but will also create the need for generation facilities that



can rapidly ramp up in the early evening. In addition, greater penetrations of wind energy will lead to an increased demand for resources that can ramp up and ramp down as wind generation varies. At the same time, California is contemplating retiring more than 7,000 MW of generation in southern California over the next decade. California energy policy mandates Once–through-Cooling ("OTC") generation retirement and contemplates nuclear generation retirement as well.

Taken together, these California policy developments are leading to an excess demand for well-located generation resources that have flexible dispatch and regulation capabilities. The nature of the challenge is depicted in Figure 1 below which was recently produced by the CAISO using data from a 2020 High Load scenario. Note particularly the yellow line which reflects the large amount of solar PV assumed given the Governor's 12,000 MW of Distributed Generation goal. Also note the red line which shows the impact on the net demand for energy (gross demand for energy less projected DG generation) in the LA Basin of having large amounts of daytime peaking solar PV.



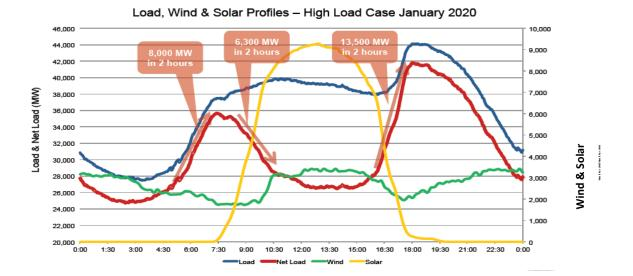


Figure 1: California ISO High Load Case for 2020

Rather than a typical daily peak, the existence of large amounts of solar PV produces bimodal peaks with a ramp down in the morning (6,300 MW in 2 hours) and a steep ramp up in the evening (13,500 MW in 2 hours). It is interesting to note that this bimodal net demand shape indicates increased value for geothermal projects in two respects. First, it approximates the natural shape of geothermal energy production in the summer and thus the Time of Day (TOD) factors which have worked against geothermal in the past will need to be adjusted as DG PV penetration increases. In fact, one could argue that the change in net load shape is predictable now, so the TOD factors should be updated now to reflect the projected time of day values since facilities procured today will face a new net load shape in 2020 and beyond. Second, the bimodal peak includes ramping and regulation requirements that will require flexible generation resources, and some geothermal resources may be able to contribute to meeting these new flexibility requirements. For example, if there is a shortage of fast ramping generation in the LA Basin then the market value of fast ramping resources could get quite high. Thus the value of holding a geothermal contract that allows the entity to vary use of the resource (for a price) from base-load to providing flexibility or ancillary services could be an "option value" premium that could enhance geothermal contract value relative to what the buyer would be willing to pay for a simple base-load resource. Demonstrating the fast ramping and ancillary service capabilities of geothermal generation to electricity sector decision makers in California and the West will be important and thus proving the technical merit of the operational attributes presented in Appendix I will be very important.



The Opportunity: Flexible Geothermal Generation Attributes Ascendant

The value of resources that are firm and flexible is increasing and should continue increasing as the proportion of load served by variable energy resource (VERs) increases over the next decade. In addition to the increase in VERs other sources of uncertainty are impinging upon the planning environment in California that will make firm and flexible resources more valuable. A list of these uncertainties is reprinted from the California Energy Commission's 2012 Integrated Energy Policy Report Update (October 2012, p. 35) below.

Table 1: California Energy Commission Key Planning Uncertainties

Variable	Uncertainty Influencing Planning Assumptions		
Demand			
Base demand forecast	 +/- 5 percent to reflect range of economic and demographic growth Increased intensity of electricity use from process electrification Increased electricity use and different load shapes from transportation electrification and climate change 		
Incremental energy efficiency	Impacts of programs not included in the base forecast but compatible with adopted energy efficiency goals		
Customer-side generation (rooftop PV, CHP)	"Guesstimates" of energy and peak demand reduction from programs to encourage customer adoption		
Price response from market- based tariffs	Assumptions whether/when CPUC can create such tariffs given SB 695 (Kehoe, Chapter 337, Statutes of 2009) and estimates of impacts		
Supply			
Demand response programs	Range from existing program capabilities up to 10 percent of base peak demand. Estimates of automated demand response are 0.9 GW on a hot summer day and 0.18 GW on a cold winter night; with increased use in commercial and industrial facilities that could double to 2.07 GW and 0.421 GW, respectively.48		
OTC power plant retirement	Distribution of retirement dates centered on official OTC compliance date for each steam plant		
Other power plant retirement	Range of assumptions for retirement of other aging power plants		
Conventional resource additions in the pipeline	Alternative scenarios using different assumptions about development milestones like signed/approved contracts, permits, and others		
Utility-scale renewables needed to satisfy 2020 RPS target	Alternative scenarios of the mix of technology and locations emerging over time		
Distributed generation	Increased uncertainty of load/supply at the bulk system level as less information is available to the system operator implies that the system operator will need to operate more conservatively or that improved communications will be needed.		
Supply-side CHP	Alternative consequences for the QF settlement at the CPUC		
Performance change for existing resources	Climate change effects including reduced efficiency of air-cooled facilities due to higher temperatures, changes in timing and amount of hydroelectric output, and increased danger of wildfires near critical transmission infrastructure; catastrophic outages like SONGS		
Imports/Exports	Potential for fewer imports as California becomes more self-sufficient; availability of lower-cost renewables in other parts of the Western interconnection		
Other	Effects of cap-and-trade program		

Table 4: Key Electricity Planning Uncertainties

Source: California Energy Commission



Containing the cost of reaching high levels of renewable penetration is a central policy issue as slow growth drags on and geothermal resources can save some of the expense on new fossil resources relative to intermittent resources. Geothermal projects that can provide firm base-load capacity as well as flexibility should increase in value. The procurement process is being actively re-considered and fixing the all-source procurement processes (RAM and utility scale procurements) is the best opportunity to obtain a secure revenue stream. However the preferred solution is not the only solution. Other contracting mechanisms are also possible with the emergence of Ancillary Services and REC markets. Whatever the contracting mechanism, the driving force behind the market opportunities are the underlying values of attributes that have not been fully accounted for in procurement processes, to date.

Geothermal Attributes and the Sources of Geothermal Project Value

There is a wide range of attributes offered by geothermal projects that can be used to make a case for the full value of geothermal projects. Some attributes like the availability of a project to provide ancillary services can be quantified and can be used to justify a premium price bid. The financial value of some other attributes like the longstanding track record of geothermal resources to reliably produce the output contracted cannot be readily quantified but might be used to justify the viability of a project. Still other attributes can be used as plus factors that cannot be explicitly quantified but can be used to differentiate geothermal projects from competing renewable energy projects. The focus of this paper is to identify and discuss those factors that can be quantified and can be communicated to help justify the price bid. Some of the factors are product values that geothermal projects can deliver (Energy, Capacity, Flexibility and Ancillary Services), and some of these quantifiable factors are avoided costs that represent cost advantages relative to competing renewable energy projects (avoided integration costs, avoided transmission cost, and avoided gas transportation and storage cost). The material included in this section is presented with more technical detail in Appendices I and II.

Energy & Capacity

Energy provided by geothermal resources will continue to be a valued asset by utilities, but the value that geothermal projects can expect from the energy attribute will decline relative to the other attributes that geothermal can provide. While the base-load characteristics of geothermal resources are highly desirable, utilities are currently procuring large amounts of wind and solar energy because tax breaks, subsidies, policy biases, economies of scale and technological advances are creating the opportunity for wind and solar projects to bid energy in at very low prices. From a competitive



standpoint, the energy costs for wind and solar resources are expected to continue to decline in the coming decade so the price paid for energy attribute of geothermal projects will shrink in the coming decade. The trend may be interrupted with the cessation of the wind production tax credit in 2014 and the cessation of the solar investment tax credit in 2016, and the energy attribute could experience a bump up for a few years from 2016 to 2020 or so, but the long term trend toward continued technological improvements in solar energy generation mean that the energy attribute, while still a valuable asset, will decline gradually. The value of the geothermal energy attribute will become more valuable if every renewable project is required to show all the costs that it will impose (integration, transmission, and gas system costs). If these costs are added to the energy cost of variable resources then the value of the geothermal energy attribute could stabilize at reasonable levels. We will go into more detail about these costs later in this document.

However, at the same time that increasing VER penetration drives down the price paid for the geothermal energy attribute, the increased penetration will drive up the value of the geothermal capacity and flexibility attributes. Adding renewable resources to achieve the 33% RPS energy standard will definitely affect how and when existing generation will be operated. Since consumer demand for energy in California is not projected to increase by 33% by 2020, meeting the State 33% RPS by 2020 will mean the addition of large quantities of renewable resources will dramatically change the energy generation profile in many hours of the year. At the present time, utilities have a disincentive to use renewable energy resources as capacity because doing so conflicts with their primary goal of complying with the State mandated RPS which is an energy-based standard. However, recent pressure from regulators to "contain the cost" of RPS compliance and recent pressure from system operators like the California ISO to attract flexible resources to compensate for increasing levels of VERs are acting together to build a demand for geothermal capacity, flexibility and ancillary service values. The pressure has created an opportunity for gas, renewable and demand response resources that can assist system reliability issues created by high levels of VERs. As penetration levels for VERs increase, the value of ancillary services will increase AND the avoided integration cost will become increasingly valuable.

The challenge for geothermal developers is to extract enough value from the capacity, ancillary service and flexibility attributes to compensate for the decline in energy attribute revenues. The first step in extracting that value is to communicate clearly to public and utility decision makers the range of physical operational attributes that geothermal plants can have and this is why Appendix I is so important.



Ancillary Services

Renewable energy resources such as solar and wind depend on energy resources that are variable and thus have generation output profiles that require ramp rates both up and down that will stress existing flexible resources as penetration levels increase and during light loading conditions. Figure 1 on page 3 exemplifies the challenges created by VERs. While it is well known that the geothermal energy resource allows geothermal generation projects to operate as base-load resources, it is not well-understood that advances in geothermal technology now allow geothermal generation to be not only a firm generation resource, but also an exceptionally flexible generation resource. Geothermal projects can maintain a constant output and have high capacity factors, but some geothermal projects can also ramp up and down very quickly, and can provide regulation services as well as provide voltage support. Appendix I describes these technical features of geothermal projects in more detail

Building a geothermal project so that it can offer a full suite of flexibility and other ancillary services does not impose a "cost penalty" on the cost of using the resource as a base-load resource. That is the resource can operate just as efficiently in base-load service mode if it has the flexibility capabilities, and the capital cost increment required to enable these flexible dispatch attributes is very small. While some additional maintenance would be required for a facility operated in a more flexible manner, the cost of the maintenance is also very low. More information on the operational capabilities of geothermal generation projects is provided in Appendix I.

Specific services that geothermal resources can provide include regulation, load following or energy imbalance, spinning reserve, non-spinning reserve, replacement or supplemental reserve. In fact, 8 MWs of geothermal capacity at the Puna Geothermal Venture facility in Hawaii (shown on the cover of this report) is used only to provide ancillary services for grid support. This unit is currently on Automatic Grid Control (AGC) and is used as a regulating unit. It provides identical services as oil fired resources on the Hawaiian island¹. Furthermore, geothermal resources are coupled with the electric system and provide system inertia and frequency response during light loading conditions. It is notable that geothermal facilities can provide very fast ramping resources and the number of fossil facilities available to offer these very fast services is limited with not all peaking units able to provide this service.

Other types of renewable resources can also provide limited ancillary services to support VERs. However, with the exception of solar thermal with storage (an expensive technology), most types of

¹ Presentation by Paul Spielman, Ormat Technologies, Inc. "Puna Geothermal Venture 8MW Expansion, 2011

renewable resources have limited ability to support VERs. As already mentioned, the need for additional flexibility required to support VERs is caused by the addition of wind and solar PV to the electric system. These are the resources that are ramping up and down and the cause for investigating market changes and additional resource needs. Wind and solar resources can't provide ancillary services if the wind is not blowing and the sun is not shining. In addition, these resources are synchronized to the grid electronically and for most standard installations provide no inertia during light loading or low frequency events in the electric system.

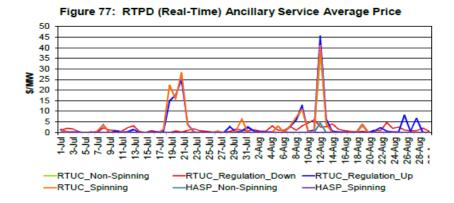
Current values for ancillary services can be found in a number of places where markets are operated. In places like Nevada where no market is present, the value of ancillary services is known by the system operator (NV Energy) but is not known by others. Independent System Operators like CAISO, PJM and ERCOT have markets for ancillary services and values for these services can readily be obtained. In addition, most open access transmission tariffs include values for the various ancillary services that are offered by the balancing authority. The CAISO's latest Market Performance Metric Catalog² includes day ahead and real time average prices for ancillary services offered (regulation up, regulation down, spinning and non-spinning reserves) regulation up and down are most highly valued ancillary services products. In addition, ancillary service prices were below \$10/ MW most of the time with occasional spikes as high as \$46/ MW.

 ² California ISO, Market Performance Metric Catalog, Version 1.25, August,
 2012http://www.caiso.com/Documents/MarketPerformanceReport-MetaDocument_August.pdf



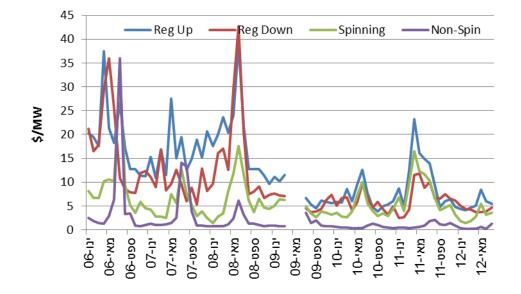


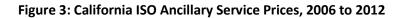




Current ancillary service values should be put in perspective. Figure 3 below shows that in economically robust times, ancillary service values were substantially higher. Furthermore, renewable energy penetration levels are relatively low today compared to where they will be in the future. It is likely that future ancillary service prices will be higher and perhaps quite volatile, but Aspen interviews indicate that no forecasting service produces data for future ancillary service prices more than one or two years out because so many uncertainties impinge on price determination under dramatically changing grid conditions. However, one should expect that the range of prices seen historically represents a lower limit on the range of prices one should expect in the future given the dramatic changes in system operations that are coming. In addition, the fact that these prices are so uncertain that forecasters do not wish to offer insight indicates that holding an option contract for future ancillary services has value. If there is a possibility that prices will spike in the future as they have in the past, then the option value could be relatively high. Since geothermal projects can be operated flexibly and can offer a range of ancillary services, a geothermal project contract can be viewed as a contract with option value. For example, if the geothermal contract is negotiated to provide the buyer with some operational flexibility then that buyer has the option of dispatching the unit as a base-load resource or dispatching part of the facility as an ancillary service. This option has value because the price of some ancillary services may become very high and thus the option to deviate from base load operation to provide higher value service is very attractive. It should be noted that ancillary services will continue to have high values during certain days and certain time periods and relatively low prices during most periods.







Avoided Integration Cost

All renewable resources have integration costs. The most commonly known integration costs include transmission upgrade and ancillary service procurement costs. However, integration costs can vary depending on the type, penetration levels and supporting infrastructure of the resources that are selected. A fair cost comparison of renewable energy resources would include the total integration cost of each resource. Nevertheless, not all integration costs are currently included in bids for renewable resources. In fact, the CPUC, in decision D. 11-04-030, mandated that a "zero" adder for integration costs be used in evaluating bids in its 2011 RPS Solicitation. This creates an unfair advantage for some resource types as they receive a free pass for costs they incur at the expense of other resource types and, ratepayers become responsible for costs that exceed the bid price of the resource.

A number of studies have been completed and there are efforts underway to calculate the cost of integrating various penetration levels of variable energy resources into the electric system. While this effort is ongoing due to the complexity and disagreement over what assumptions to use, a significant amount of time, effort and expense will be consumed to accommodate integration of variable energy renewable resources. Listed in the table below are the integration costs calculated by various western utilities.



Company/ Organization	Type of Study	Penetration Level	Integration Cost	Study Date
			\$/MWh	
PGE	Wind	850 MW	11.04	2011
PacifiCorp	Wind	1372 MW	8.85	2010
PacifiCorp	Wind	1833 MW	9.7	2010
APS	Wind	10%	4.08	2007
NV Energy	Solar PV	150 MW	3	2011
NV Energy	Solar PV	1042	8	2011
Excel	Wind	2000	3.4	2011
PG&E	Wind	1000	2.5	2009
PG&E	Wind	5000	13	2009

It should be noted that some sources of integration cost are typically excluded from integration cost studies. For example, many items are typically excluded from integration cost studies and these changes will incur a cost for ratepayers:

- Substantial increase in balancing area cooperation or consolidation, real or virtual;
- Increase the use of sub-hourly scheduling for generation and interchanges;
- Increased use of transmission;
- Implementation of coordinated commitment and economic dispatch of generation over wider regions;
- Incorporate wind and solar forecasts in unit commitment and grid operations;



- Increase the flexibility of dispatchable generation where appropriate (e.g., reduce minimum generation levels, increase ramp rates, reduce start/stop costs or minimum down time);
- Commit additional operating reserves as appropriate;
- Build transmission as appropriate to accommodate renewable energy expansion;
- Target new or existing demand response programs (load participation) to accommodate increased variability and uncertainty;
- Require wind plants to provide down reserves;
- Wear and tear associated with using conventional resources for cycling;
- Opportunity cost of transmission; and,
- Gas market and infrastructure cost to support using conventional resources to provide ancillary services for VERs.

Integration of geothermal resources into the electric system does not require many of the integration measures listed above, ultimately avoiding the costs associated with these measures that are paid by ratepayers. Viewed in light of the many measures not quantified in the integration cost estimates shown in Table 1, the cost estimates shown are clearly lower bound estimates.

Furthermore, geothermal resources can be used to support the addition of VERs into the electric system. Including geothermal resources in the portfolio of renewable resources reduces the need to build additional fossil generation facilities and thus decreases the cost associated with procuring incremental gas fired resources to ensure reliability.

Avoided Transmission Cost

Another cost that seems to be overlooked in integration studies is the opportunity cost of transmission. Each type of renewable resource has different transmission capacity requirements for delivery of a specified amount of energy. For example, wind capacity factors are typically in the 35% range, Solar PV in the 25% range and geothermal in the 85% range. Therefore it takes about three times the transmission capacity to deliver the same amount of energy from a solar PV resource than from a geothermal resource. Unfortunately transmission corridors and transmission capacity are scarce and



new transmission capacity is expensive to construct. In the future, the cost to develop transmission projects will increase and it will become much more difficult to get permits to construct transmission lines. While the cost of transmission to support renewable energy resources is included in the bid price of a resource, the opportunity cost of relinquishing that transmission for a specific resource is typically not considered. For example, in Nevada, NV Energy supported the approval of its proposed ON Line transmission project by identifying the benefits attributed to the line. These benefits included: Dispatch Optionality, Load Diversity, Reduction in Planning Reserve Margin Requirements, Reduction in Contingency Reserve Obligation, Optimization of Gas Transportation Assets; Optimization of Regional Market Purchases, System Reliability Benefits, Protection Against Conventional Fuel Source Uncertainty, and Protection Against Carbon and Greenhouse Gas Uncertainty³. However, for delivery of Nevada-based renewable resources to load centers in the state, NV Energy's RFP procurement process ignores these sources of value. A renewable resource that provides some of these same benefits that NV Energy touted as a benefit of the ON Line does not receive any valuation credit for providing that service.

Avoided Gas System Cost

One of the ancillary services required more often with higher penetration levels of VERs in the portfolio will be load following and/or its inverse, resource following. The conventional expectation is that dispatchers will rely on natural gas-fired units to follow change in available renewable output. Resource following using gas-fired generation, however, will turn out to be harder and more costly for gas-fired units because the natural gas transmission and distribution infrastructure and market rules are not configured to support short-notice changes in gas requirements or highly variable gas requirements. The following paragraphs provide further explanation:

- Gas moves slowly. Therefore gas deliveries are scheduled many hours in advance. Gas scheduling timeframes to support resource following is inconsistent with current scheduling practices which makes securing gas for this purpose more difficult and more costly.
- Gas utility and pipeline tariff rules require users to burn the quantity of gas delivered (or pay a penalty). They also require delivery of the gas in even hourly quantities. When a shipper burns gas that they did not schedule, they are taking someone else's gas or gas the utility leaves in the lines in order to preserve operating pressures. If too many users fail to match the quantity burned with the quantity delivered, the pipeline or utility will impose higher penalties until compliance is achieved,

³ Reference NVE IRP



or, it may call a system emergency in order to protect operating pressures. A system emergency could result in curtailment of gas deliveries to customers taking more gas than they scheduled, likely large customers who are generators.

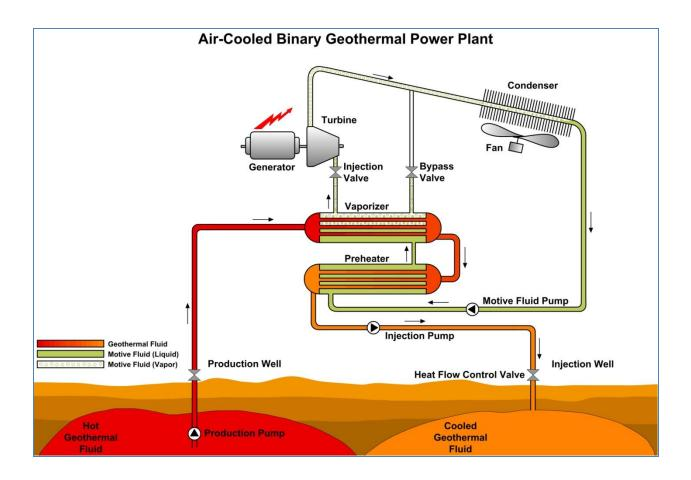
- Owners of both gas-fired base-load and peaking units often do not hold firm gas transportation rights. Peakers, in particular, are understandably reluctant to commit to annual charges to reserve capacity 365/24/7 that they expected to use in only a handful of hours during the year. Even if generators do commit, state end-use priority rules and cost allocation policy make delivery of gas to electricity generators lower priority than deliveries to other customers.
- Gas requirements for ramp up/ramp down patterns to support VERs are inconsistent with gas utility
 and pipeline tariff provisions requiring ratable hourly takes or notice of need for ramp changes does
 not coincide with windows to nominate gas.
- The existing gas infrastructure works most of the time today because ramp has been predictable and VER penetration levels are low. In addition, California gas utilities have excess capacity and large amounts of underground gas storage. Larger, more frequent and sudden ramps will be harder to accommodate and likely result in more penalties for gas nomination changes or taking gas without notice.
- Much of a utility's gas fleet is not capable of providing ancillary services that will be most desired with high penetration levels of VERs. PG&E notes that more than 50% of the existing [presumably gas-fired] fleet requires 5 or more hours to start. For these resources to be effective for supporting VERs they would have to continually be placed in service hours before they are needed. This start-up frequency would increase the overall maintenance cost for these units.
- Operating gas-fired peaking units for reliability purposes requires specific natural gas transportation capacity arrangements. Unfortunately, these specific transportation capacity arrangements are quite different from gas peaking units that are only operated during the summer. Gas peaking units that only operate during the summer can use spare gas transport capacity because summer is an off-peak season for gas transportation capacity.



Appendix I: Physical Operating Capabilities of Geothermal Generation

General Description of the Organic Rankine Cycle (ORC)

Hot geothermal fluid (red and orange lines in the diagram below) is pumped from the ground. It passes through the vaporizer and preheater heat exchangers and cools down as it transfers heat to the motive fluid (light green lines). The cooled geothermal fluid is then pumped back into the fluid reservoir. In the motive fluid cycle (light green lines), the motive fluid absorbs heat from the geothermal fluid and vaporizes. It is then injected into the turbine and expands. This expansion rotates the turbine, which is coupled to the generator, ultimately producing electric power. The motive fluid from the turbine outlet is then cooled in the air cooler and condenses to liquid. It is then pumped back to the heat exchangers to absorb new heat from the heat source and begins another cycle. The turbine bypass valve located on the bypass line is used when partial load is required in Flexible Operation Mode (see below, paragraph 2) and to relieve pressure from the vaporizer as a protective measure.





1. Base-load Operation Mode

In most applications, geothermal resources operate as base-load units and provide a constant level of power. In this mode, the well field is at full production and the injection valve, which regulates vapor flow to the turbine, is fully open. Power level is controlled by the heat flow control valve which regulates the flow of hot geothermal fluid through the system and directly affects the vaporizer pressure, turbine power, and electrical power.

2. Flexible Operation Mode

Flexible operation mode is used when flexibility and ancillary services such as load following, droop response and quick ramp rates are required. In this mode, the well field remains at full production and the geothermal resource is capable of reaching maximum or minimum power. The injection valve setting is adjustable to allow a very quick response to changing power demands and/or grid frequency changes.

Flexible operation mode highlights the unique attributes of geothermal power, mainly the lack of fuel cost. This firmly flexible characteristic keeps fuel supply constant while altering electrical power output, which is not economical with other energy alternatives.

After the upfront capital investment for plant construction, operational costs are constant and independent of produced power because there are no fuel expenses, as the "fuel" is hot geothermal fluid that can be reheated and reused. For this reason, nominal flow of hot fluid can be circulated in the system, even when only partial power is required, without paying extra money for the unused geothermal fluid (a.k.a. fuel). With these investments additional power is available for immediate use.

Physical Operating Capabilities of a Geothermal Power Plant

Geothermal power plants are typically operated as base-load resources. They produce power at high capacity factors and require much less transmission capacity to deliver the same amount of energy as other types of renewable resources. While base-load operation is typical, geothermal generation resources can also be operated in flexible operation mode when necessary and can provide a number of ancillary services including:

- 1. Real Power Regulation
 - A geothermal power plant can be equipped with the telemetry and controls required for Automatic Governor Control (AGC) operation. With predetermined unloaded capacity, it can also respond to upward and downward regulation signals.

Furthermore, it can also contribute inertia for system stability.
 The inertia constant of a typical 20 MW turbo-generator is 1.75sec.
 By adding a flywheel to the turbo-generator the inertia constant can be raised to 3.5sec.

Case #1 without flywheel, inertia constant is H=1.76 sec:



```
Generator AMS1120LD by ABB:

MVA Rating = 25 MVA (=S_{base})

Inertias: I_{turb} = 2*240 \text{kgm}^2; I_{gen} = 1995 \text{kgm}^2; I_{total} = 2475 \text{kgm}^2

<u>Inertia Constant</u>:

H=5.483e-9·1·n<sub>rpm</sub><sup>2</sup>/S<sub>base</sub>

H=5.483e-9·2475·1800<sup>2</sup>/25= 1.76 [kW·sec/kVA]

H=1.76 [sec]
```

Case #2 with flywheel, inertia constant is H=3.4 sec:

Inertias: I_{turb} = 2*240kgm2 ; I_{gen} = 1995kgm2 ; I_{flywheel} = 2310 kgm2 ; I_{total} = 4785kgm2 <u>Inertia Constant</u>: H=5.483e-9·I·nrpm2/Sbase H=5.483e-9·4785·1800²/25 = 3.4 [kW·sec/kVA] H=3.4 [sec]

Smaller units (10 MW) can have even higher inertia constants - up to H=5 sec.

- 2. Dispatchability
 - A geothermal plant can be dispatched by the balancing authority via automatic governor control.
 - It also has the capability to operate in Load Following mode .
- 3. Voltage and Reactive Power Regulation
 - A geothermal plant has the capability to work in Automatic Voltage Regulation (AVR) mode and can automatically adjust (produce or consume) Reactive Power (VARs) to provide voltage support.

A Typical 20 MW synchronous generator can produce or consume up to 15 MVAR.

- It can also be subjected to generator voltage regulation by the balancing authority through a remote signal.
- 4. Ramp Up and Down
 - A geothermal plant can ramp up and down very quickly. It can be ramped up and down multiple times per day to a minimum of 10% of nominal power and up to 100% of nominal output power. The normal ramp rate for dispatch (by heat source valve) is 15% of nominal power per minute. The ramp rate for dispatch in Flexible Operation Mode is 30% of nominal power per minute.
 - For comparison, gas turbines usually kept warm and rotating at minimum power for use as available power resource for the grid. A new type of "flexible" gas turbines GE LM2500 or GE LMS100 can be ignited and raised to full power within 10 minutes (according to GE



Power - Aeroderivative Gas Turbines publications). That means that on average, they ramp up 10% of their nominal power per minute. As mentioned above, geothermal ORC can do 15% as normal dispatch rate, and 30% in Flexible Operation Mode, and that without burning any fuel for stand-by operation.

- 5. Under / Over Voltage Ride-Through
 - A geothermal power plant complies with the NERC "PRC-024-1" standard "Generator Performance during Frequency and Voltage Excursions" and has the capability to remain on-line during grid disturbances.
 This allows the plant to provide voltage support during the disturbances thereby improving
 the ability of the utility system to ride-through the disturbance.
- 6. Under / Over Frequency Ride-Through
 - A geothermal plant can operate under Governor Automatic Droop Response as described in Bullet 1 (Real Power Regulation), allowing the geothermal plant to support the grid frequency during disturbance (up to ±5% of nominal frequency) thereby improving the ability of the utility system to ride-through the disturbance.



Appendix II: Description of Quantifiable Attributes

Introduction

As the electricity sector in the West achieves higher levels of renewable penetration, market and regulatory participants are realizing the need to quantify integration costs, transmission costs and gas system investment costs associated with portfolios heavy in variable energy resources (VER). Market and regulatory participants also recognize that heavy VER portfolios will require increased amounts of flexible resources that can provide the increased ancillary services required to support those renewables.

Integration studies, to date, have focused on transmission and flexible capacity requirements but little progress has been made in California toward assigning integration costs to renewable energy alternatives by type of resource. Industry participants and regulators in California still have not agreed on methodologies to quantify integration costs. In fact, the California Public Utilities Commission does not allow inclusion of integration costs in the evaluation of bids submitted by renewable energy developers into California's renewable solicitation process. In addition, heavy VER portfolios will require more gas system investment if gas resources are the selected "flexible resource," as well as more transmission system investment due to the lower capacity factors of wind and utility scale solar resources.

Failing to include integration costs, avoided gas system costs, avoided transmission costs and the value of ancillary service attributes leads to biased procurement comparisons. Geothermal resources in particular are undervalued because they have very low integration costs, zero gas system needs, low transmission capacity needs (due to a high capacity factor) and offer significant ancillary services. Including integration costs and appropriately valuing ancillary service attributes will provide California with a renewable portfolio in which base-load renewables can support intermittent renewables and further reduce the West's need to rely on conventional fossil resources.



Efforts to Value Ancillary Service Attributes and Include Integration Cost

Regulators, utilities, system operators and national labs in the western states are assessing ancillary service and renewable energy integration cost issues in a variety of ways:

• In R.11-05-005, the CPUC is considering revisions to its Least Cost Best Fit (LCBF) formula for calculating the net market value of renewable resource bids submitted in the renewable energy solicitations. The April 5, 2012 Assigned Commissioner's Ruling in this docket asked for comment on a revised LCBF formula that would include integration costs and ancillary services.

• In R.12-03-014 (Track III), the CPUC is scheduled to address flexible resource procurement and contract policies.

• The California Independent System Operator (CAISO) has explored integration costs and identified the need for more flexible resources to support higher penetration levels of VER and is currently investigating flexible ramping products for VERs in a stakeholder process.

• Portland General Electric, Pacific Gas & Electric, PacifiCorp, Xcel (wind), NV Energy (solar), and APS have proposed integration cost adders.

• NREL completed the Western Wind and Solar Integration Study (2008) and found that 35% renewable energy penetration can only be operationally accommodated in the West if a number of system enhancements are implemented. Among the enhancements is investment in more flexible generation resources.

As regulators consider the need to add flexible resources to support the increased use of variable energy resources and seek ways to minimize the costs, they should consider how renewable resources such as geothermal can play a role. Geothermal provides firmly flexible services while reducing total resource procurement costs and allowing base-load renewables to play a role in backing up intermittent renewables, we can avoid reliance on fossil resources to provide these ancillary services.

Integration Costs

All renewable resources impose integration costs. The most common integration costs include those for transmission upgrades and ancillary services. However, integration costs vary depending on the type, penetration levels and supporting infrastructure of the resources that are selected. A fair cost comparison of renewable energy resources would include the total integration cost of each resource. Nevertheless, not all integration costs are currently included in bids for renewable resources. In fact, the CPUC, in decision D. 11-04-030, mandated that a "zero" adder for integration costs be used in



evaluating bids in its 2011 RPS Solicitation. This creates an unfair advantage for some resource types as they receive a free pass for costs they cause at the expense of other resource types; ratepayers become responsible for costs that exceed the bid price of the resource. It appears that the CPUC may be changing its policy as it considers whether to include an integration cost component in the Least Cost Best Fit Formula used in the RPS Procurement process in Docket R1105005. In the same docket, PG&E indicated that it intended to take action:

"In the 2012 RPS Solicitation, PG&E plans to include an explicit adjustment for integration cost. This adjustment for integration cost is intended to account for the increased costs of dispatching additional generators and procuring sufficient ancillary services from flexible resources to integrate an increased amount of renewable generation into the grid ...

For purposes of the 2012 RPS solicitation, PG&E proposes to use an integration cost adder of \$7.50/MWh (in 2008 dollars), the same value for integration cost as used in the 2010 LTPP proceeding. The integration cost adder will be applied to resources that are considered intermittent, although resources with some reduced levels of intermittency may be subject to lower integration cost adders, as determined on a case-by-case basis."

The CPUC decided in November that PG&E would not be permitted to include an integration cost in the 2012 solicitation, so the PG&E proposal is moot. It should be noted that the integration cost adder used by PG&E would have only applied to intermittent resources. In fact, most renewable integration studies that have been undertaken address the cost of including only variable energy resources and not base-load resources, like geothermal, into the electric system.

What studies have been completed regarding integration cost?

A number of studies have been completed and there are efforts underway to calculate the cost of integrating various penetration levels of variable energy resources into the electric system. While this effort is ongoing due to the complexity and disagreement over what assumptions to use, a significant amount of time, effort and expense will be consumed to accommodate integration of variable energy renewable resources. The National Renewable Energy Laboratory's Wind and Solar Integration Study listed the following items as necessary to support higher 30% wind and 5% solar penetration in the WestConnect footprint:

• Substantial increase in balancing area cooperation or consolidation, real or virtual;



- Increase the use of sub-hourly scheduling for generation and interchanges;
- Increase use of transmission;
- Enable coordinated commitment and economic dispatch of generation over wider regions;
- Incorporate wind and solar forecasts in unit commitment and grid operations;
- Increase the flexibility of dispatchable generation where appropriate (e.g., reduce minimum generation levels, increase ramp rates, reduce start/stop costs or minimize down time);
- Commit additional operating reserves as appropriate;
- Build transmission as appropriate to accommodate renewable energy expansion;
- Target new or existing demand response programs (load participation) to accommodate increased variability and uncertainty; and,
- Require wind plants to provide down reserves.

Many of these items will cause increases in rates and, unless policy regarding integration costs change, won't be part of the valuation process of renewable resource options. Additional costs may be incurred as a by-product of implementing the items on the list. Examples include the cost to accommodate use of conventional gas-fired resources to provide ancillary services and the increased wear and tear associated with using conventional resources to support VERs. It should further be noted that the list is not a comprehensive list of all measures that will be necessary.

Many of the utilities in the West have attempted to calculate integration costs for VERs into their electric system. For example, Portland General Electric (PGE) in its 2011 Wind Integration Study Phase II concluded that:

"The results of the study indicate that PGE's estimated self-integration costs are \$11.04 per MWh and within the range calculated by other utilities in the region. Specific model assumptions are detailed below but, in short, reflect a potential 2014 state in which PGE seeks to integrate up to 850 MW of wind using existing PGE resources and associated operating limitations. This is intended to set a baseline from



which subsequent remediation actions can be assessed. As the supply of variable resources and associated demand for flexible resources increases over time, subsequent phases of the Wind Integration Study can assess these changes."

Further, Pacific Gas & Electric's (PG&E) Renewable Integration calculator June 18, 2009 webinar sponsored by the WIRAB and CREPC showed the sample wind variable and fixed integration costs for wind based on a 1000 to 5000 MW penetration level varied from a little less than \$2.5/MWh to approximately \$13/MWh. Integration costs for other utilities that have completed studies are included in the table A1.

Integration Studies					
Company/ Organization	Type of Study	Penetration Level	Integration Cost	Study Date	
			(\$/MWh)		
PGE	Wind	850 MW	11.04	2011	
PacifiCorp	Wind	1372 MW	8.85	2010	
PacifiCorp	Wind	1833 MW	9.7	2010	
APS	Wind	10%	4.08	2007	
NV Energy	Solar PV	150 MW	3	2011	
NV Energy	Solar PV	1042	8	2011	
Excel	Wind	2000	3.4	2011	
PG&E	Wind	1000	2.5	2009	
PG&E	Wind	5000	13	2009	

Table A1: Integration Studies

What cost factors are typically addressed in integration costs studies?

Integration studies are performed at a micro level for specific resources and at the macro level for higher penetration levels of renewable energy resources that are developed. At the micro level, specific resources have small ancillary service requirements and integration costs are typically related to transmission interconnection and network upgrades. At the macro level, integration costs address not



only transmission requirements but flexible capacity requirements, operations and maintenance costs and other infrastructure needs.

What costs tend to not be included in the evaluation of renewable energy alternatives?

As indicated above, many of the cost items that support VERs at a macro level (See NREL Western Wind and Solar Integration Study cost items) are not included in integration cost studies. For example, Xcel did not quantify electricity trading inefficiencies introduced by wind uncertainty, or increased operating and maintenance costs associated with cycling units and the study does not address whether additional gas infrastructure requirements or gas operating changes are required to support additional gas-fired generation. Further, the PacifiCorp Integration study only addresses inter-hour system balancing and reserve costs, and does not address intra-hour resource costs at all. While it may be argued that some of these macro-costs will be needed regardless of the ultimate resource selection, it is still worthwhile to include these costs in the valuation process so that the true cost of adding each type of resource by penetration level is actually known.

Another cost that seems to be overlooked in integration studies is the opportunity cost of transmission. Each type of renewable resource has different transmission capacity requirements for the delivery of a specified amount of energy. For example, wind capacity factors are typically in the 35% range, Solar PV in the 25% range and geothermal in the 85% range. Therefore it takes about three times the transmission capacity to deliver the same amount of energy from a solar PV resource than from a geothermal resource. Unfortunately, transmission corridors and transmission capacity are scarce and new transmission capacity not only expensive to construct but difficult to permit. These problems are already intractable and solutions in the short-term do not appear likely.

While the cost of transmission to support renewable energy resources is typically included in the bid price of a resource, the opportunity cost of relinquishing that transmission for a specific resource is often not considered. For example, in Nevada, NV Energy supported the approval of its proposed ON Line transmission project by identifying the benefits attributed to the line. These benefits included: Dispatch Optionality, Load Diversity, Reduction in Planning Reserve Margin Requirements, Reduction in Contingency Reserve Obligation, Optimization of Gas Transportation Assets; Optimization of Regional Market Purchases, System Reliability Benefits, Protection Against Conventional Fuel Source Uncertainty, and Protection Against Carbon and Greenhouse Gas Uncertainty . However, for delivery of renewable Nevada-based resources to load centers in Nevada, NV Energy's RFP procurement process does not



assess the value of giving up these benefits in its consideration of the renewable resources that it is considering in its RFP process.

Other costs for studies and requirements for integrating variable energy resources are not considered. These costs include determining the operating practices that need to be changed to harmonize the electric and gas systems, integration costs, new tools to accommodate changes in operation, and forecasting activities. Geothermal resources are not the focus of the integration studies as these resources have integration costs that are consistent with traditional utility resources, do not need new operating practices or market changes, and have lower transmission capacity requirements than other renewable resources.

Gas System Costs Associated with High Penetration Levels of VERs

One of the ancillary services required more often with higher penetration levels of VERs in the portfolio will be load following and/or its inverse, resource following. The conventional expectation is that dispatchers will rely on natural gas-fired units to follow change in available renewable output. As detailed below, resource following using gas-fired generation will turn difficult and more costly for gas-fired units because the natural gas transmission and distribution infrastructure and market rules are not configured to support short-notice changes in gas requirements or highly variable gas requirements. These costs are not taken into account.

Mismatches between Scheduling and Use of Gas

Gas moves slowly. Gas deliveries are therefore scheduled many hours in advance. After the initial or "timely" schedule request is submitted at 9:30 a.m. the day before a gas day that starts at 7 a.m., additional procedures allow three chances to submit changes to that schedule. Those changes are intended to be "minor." Each "window" or adjustment opportunity is confirmed several hours later and more hours elapse before the adjustment is implemented. As shown in Table 2 below, even if a shipper tries to schedule gas the day prior in order to meet an expected ramp up, the gap in time from when the timely nomination is submitted to the next morning's ramp up in which that gas gets burned is approximately 40 hours (and more time expires to later ramps). In addition, the ramp times occur between the hours in which a changed nomination becomes effective, meaning that there will be an inevitable mismatch between when the gas is delivered and when it is consumed.

A shipper that does not schedule in the first window may lose the opportunity for the duration of the gas day and any reduction in capacity scheduled becomes available to interruptible shippers. That



shipper will also find much lower liquidity: fewer traders with gas available and at higher prices after the first nomination window.

Cycle	Nomination Time*	Confirmation Time	Effective Time	Hours Gap from Nomination to Effective Time	Gap from Nom to 7am CCT 8,000 MW UP Ramp	Gap from Nom to 10am CCT 6,300 MW DOWN Ramp	Gap from Nom to 6pm CCT 13.500 MW UP Ramp
Timely	11:30 a.m. Day Prior	4:30 p.m. Day Prior	Start of Gas Day	22.5 hours	43.5 hours	46.5 hours	54.5 hours
Evening	6 p.m. Day Prior	10 p.m. Day Prior	Start of Gas Day	13 hours	36.5 hours	39.5 hours	47.5
Intraday 1	10 a.m. Day Of	2 p.m. Day Of	5 p.m. Day Of	7 hours	21 hours	24 hours	36 hours
Intraday 2	5 p.m. Day Of	9 p.m. Day Of	9 p.m. Day Of	4 hours	14 hours	17 hours	25 hours

* All Hours are expressed as Central Standard Time. Gas Day starts at 9 a.m. CST. Evening, Intraday 1 and Intraday 2 windows are intended to incorporate "small" changes to timely nomination quantities. Gas use is intended to occur in equal hourly quantities unless a variable-take service is available and purchased. Many pipelines and distributors do not offer variable-take services; and when they do, are priced much higher than ordinary ratable-take transportation.

Gas utility and pipeline tariff rules require users to burn the quantity of gas delivered (or pay a penalty). They also require delivery of the gas in even hourly quantities. When a shipper burns gas that they did not schedule, they are taking someone else's gas or gas the utility leaves in the lines in order to preserve operating pressures. If too many users fail to match the quantity burned with the quantity delivered, the pipeline or utility will impose higher penalties until compliance is achieved, or, it may need to call a system emergency in order to protect operating pressures. In the worst case, a system emergency could result in curtailment of gas deliveries to customers taking more gas than they scheduled, likely large



customers who are generators. (Loss of service to small customers creates danger of explosion and restoration of that service is very time consuming and staff intensive).

Owners of both gas-fired, base-load and peaking units often do not hold firm gas transportation rights. Peaking units (peakers), in particular, are understandably reluctant to commit to annual charges to reserve capacity 365/24/7 that they expected to use in only a handful of hours during the year. In addition, peakers and merchant generation are also often focused more on operating during high-energy-price hours that in California are likely to occur during the summer when interruptible gas transportation capacity is, today, almost always available. Paying reservation charges for reliable, firm transportation to operate under all conditions is outside the business model.

Ensuring Gas Generation has access to Firm Gas Supply will be Expensive

Even if generators do commit to firm transportation, state end-use priority rules and cost allocation policy make delivery of gas to electricity generators lower priority than deliveries to other customers. In addition, the gas transportation rates paid by generators are lower because the gas system build out assumes use of noncore customer load shedding on very cold days. The cost to expanding the gas system to put generators on the same priority level as residential customers would be extremely expensive, well over \$1 billion, based on general knowledge of gas capacity construction costs, statements over the years by the gas utilities and their San Bruno-related system upgrade costs. Such costs would need to be passed onto electricity ratepayers.

Use of gas to support gas generation that ramps up or down to ensure electricity demand equals electricity supply at every instant fails to recognize that using natural gas generation for ramp up or ramp down service to support VERs is actually inconsistent with the provisions of most gas utility and pipeline tariffs. Those provisions require ratable hourly takes of gas from the gas system. Therefore, expectations of using gas-fired resources to backup renewable resources does not take into account costs that gas-fired generators will incur when they violate gas service tariffs.

Gas System Cost Upgrades will be another source of Integration Cost

Use of gas-fired resources to backup renewables works most of the time today because the ramp has been relatively predictable and VER penetration levels are low. In addition, California gas utilities have excess capacity and large amounts of underground gas storage. Larger, more frequent and sudden



ramps driven by increasing penetrations of variable generation resources will be harder to accommodate and likely result in more penalties for gas nomination changes or taking gas without notice. Some of the problems for the gas delivery system as more gas-fired ramps become steeper and more frequent are not insurmountable. New gas pipeline services could be developed (and would be more costly based on the rates for hourly services offered by some pipelines), more line pack capability could be added, tariff rules modified, generators could communicate burn changes to pipelines even outside the nomination windows, and pipelines could communicate with system operators about pending system upset conditions.

Expectations of using gas-fired resources to backup renewables do not take these costs into account. Gas-fired resources may take several hours to start and ramp up. PG&E noted in the RIM study that it filed in the 2010 Long-term Procurement Proceeding (R. 10-05-006), that more than 50% of the existing (gas-fired) fleet requires five or more hours to start. Higher levels of renewables penetration will require these resources to be placed in service hours before they may or may not be needed and with increased frequency. More starts means greater degradation to the equipment and higher maintenance costs. Current expectations of using gas-fired resources to backup renewables do not take this into account.

Taken together, these set of realities about using the gas system and gas-fired generation to provide ancillary services to support heavy VER portfolios will be significant, and the cost of the necessary gas system upgrades are not included in Integration Cost estimates produced to date.

Ancillary Services

What are ancillary services?

Ancillary services are services used by electric system operators to maintain reliability and support delivery of energy to electric system customers. Ancillary services include voltage control, regulation, load following or energy imbalance, spinning reserve, non-spinning reserve, replacement or supplemental reserve. New ancillary service products may also be required for higher penetration levels. As indicated below the CAISO is exploring a new ancillary service product that can be dispatched differently than other ancillary services and is targeted at supporting extreme ramping conditions as VERs come on or off the electric system. As far as time frames for ancillary services, regulation is required for time periods between 1-10 minutes and must be responsive in either direction; frequency responsive spinning reserve must be available in less than 10 minutes; load following energy imbalance



must be available in 10 minutes to an hour or more; and supplemental and replacement reserve, from 10 minutes to an hour or more. As noted in Appendix I, geothermal projects can provide a portion of their production providing these short time frame services.

What are the conventional sources of ancillary services?

Traditional sources for ancillary services are typically conventional intermediate or medium-duty thermal generators and peaking or light-duty resources. These resources are typically natural gas-fired combined cycle gas turbines or combustion turbines. Some of these resources can be placed on Automatic Grid Control to provide regulation or load following capabilities. Other types of resources used by the utility, namely base-load resources which operate continuously are typically not used to provide ancillary services and are inefficient for doing so – they operate at higher heat rate values and have increased variable operating costs due to increased cycling of these resources. New gas-fired resources that provide ancillary services cost between 800 and 1100 \$/kw-mo. At the levels of renewables penetration experienced to date, gas-fired resources have provided the needed voltage control, regulation, load following or energy imbalance, spinning reserve, non-spinning reserve, replacement or supplemental reserve.

How does increasing the amount of renewable resources in the electric system affect the need for ancillary services?

Increasing levels of VERs, such as wind and solar, affect the magnitude and timing of ancillary services. For example, wind and solar resources have output profiles that require changes in the amounts and timing of certain ancillary services. Many studies have been conducted and are being conducted to determine the level of new flexible resources that are required to provide these services and support various penetration levels of variable energy renewable resources.

Additional flexibility is required to address output variations from VERs during ramp up and ramp down and light loading conditions. There are also electric system needs created by the addition of relatively high levels of renewable resources during light loading conditions. These needs include inertia, frequency response and ancillary services.

What ancillary services are required for renewable resources?

Renewable energy resources such as solar and wind have generation output profiles that require ramp rates both up and down that will stress existing flexible resources. For example, during period when electricity demand is relatively low, increased penetration of variable resources that contractually must



be taken by the utility is very likely to demand more flexible resources than are currently available. Other types of renewable resources, such as geothermal resources, don't have this problem and typically operate like base-load resources. They maintain a constant output and have high capacity factors.

The concern over increased flexibility requirements to support higher penetration levels of variable energy resources has caused planners to complete studies to determine integration costs including flexible resource needs for various penetration levels of variable energy resources. As indicated previously, providing flexible resources is costly. Processes such as the effort in R. 11-05-005 to revise the LCBF formula offer an opportunity to limit the amount of new flexible resources that are purchased by using flexible attributes of renewable resources. Flexible capabilities provided by base-load renewable resources should bring geothermal providers, and others, to the forefront of solving the problem caused by VERs.

Other characteristics of conventional resources which are not considered ancillary services but are important for supporting grid operations include inertia and frequency response. These characteristics are more important during light loading conditions. Most modern wind and solar PV resources are not coupled to the electric system and therefore can't contribute to under-frequency events or provide inertia to the electric system. Controls are becoming available for wind resources to provide some inertia and frequency response but these attributes are only available when the wind is blowing. Geothermal resources are synchronized to the electric system and can provide inertia to support underfrequency events when necessary and the output of these resources is not dependent upon whether the wind is blowing or the sun is shining. There does not appear to be a market or valuation information for these other characteristics. The CAISO ancillary services market is limited to ramp up, ramp down spinning and non-spinning ancillary services. Full valuation of geothermal requires some estimate of the value of these non-market ancillary services.

How are flexible resources viewed by the utility?

Load serving entities know that additional resources will be required to provide ancillary services or flexibility to support higher penetration levels of RE. They must decide where these resources will come from. Potential sources of flexibility include: existing conventional resources, construction of new generation resources, demand response resources, non-conventional resources such as renewable resources and resources from adjacent balancing areas. Intra-hour scheduling timeframes (i.e., 15 min



scheduling consistent with FERC Order 764) can reduce the amount of flexible capacity that is required, but more flexibility will still be needed, particularly in California. Some utilities privately indicate that very fast ramping resources, resources that can ramp in less than five minutes, are going to be extremely valuable because so few generation facilities can respond this quickly.

Some utilities have a disincentive to use renewable energy resources as flexible resources because doing so deprives the utility of the opportunity to build peaking generation that it can then place in rate base. Other utilities don't seek to invest in peaking generation, but have a strong desire to invest in distribution and transmission system assets as a way to build rate base. These latter utilities see renewable energy with heavy distribution upgrade needs (solar PV) and heavy transmission system expansion needs (remote wind and remote large scale solar) as providing greater revenue opportunities than technologies such as geothermal or biomass which do not require as much utility investment. However, recent pressure from regulators to minimize flexible capacity cost by using all-sources of flexibility including demand response and renewable energy resources and to minimize the cost of complying with the RPS open the door for geothermal developers to demonstrate their cost conserving capabilities.

Renewable developers have not traditionally planned to offer flexible attributes from their resources and did not expect to get paid for them. Exchanging energy for capacity conflicted with the goal of meeting energy-based RPS targets and the utilities' goal to earn revenue from infrastructure and peaking capacity investments. This also didn't provide any added value for developers because these attributes were not compensated by utilities nor valued by regulators. Renewable developers with resources that have flexibility and ancillary service value are now looking at this issue differently and seeking to amend the regulatory and procurement process to ensure all of the attributes and all of the costs are accounted for.

Flexible Characteristics of Renewable Resources

Geothermal resources can provide ancillary services but are typically not considered for this purpose as they have been primarily used for their base-load benefit. Nevertheless, geothermal resources can provide regulation, load following or energy imbalance, spinning reserve, non-spinning reserve, replacement or supplemental reserve. In fact, 8 MW of geothermal capacity at the Puna Geothermal Venture facility in Hawaii is currently used only to provide ancillary services for grid support. This unit is currently on Automatic Grid Control and is used as a regulating unit. It provides identical services as oil-



fired resources on the Hawaiian island. Furthermore, geothermal resources are coupled with the electric system and can provide system inertia and frequency response during light loading conditions. More details on the capabilities of geothermal facilities are reported in Appendix I.

What are the flexible attributes of wind and solar renewable resources?

Other types of renewable resources can provide ancillary services to support VERs. However, with the exception of solar thermal with storage, most types of renewable resources have limited ability to support VERs. In fact, the need for additional flexibility required to support VERs is caused by the addition of wind and solar PV to the electric system. These are the resources that are ramping up and down and the cause for investigating market changes and additional resource needs. These resources can't provide ancillary services if the wind is not blowing and the sun is not shining. In addition, these resources are synchronized to the grid and for most standard installations provide no inertia during light loading or low frequency events in the electric system.

How many new conventional resources that provide ancillary services will be needed?

The amount of new conventional resources needed to provide ancillary services will depend on the economics of using existing resources to offer ancillary services that have not typically done so, the quantity of VERs in the portfolio of renewable energy RPS compliance portfolios, and the market changes that are instituted to expand the quantity of ancillary services available from existing regional resources.

• Economics of Using Existing Generation: It may be cheaper to use existing resources not currently used for this purpose. One company, TSS, is marketing retrofit technology that can adapt existing resources to be ancillary services capable.

• Selection of Resource Portfolios: Some resources have less ancillary services needs than others. Geothermal, biomass and solar thermal with storage require less flexibility and ancillary services support that wind, solar PV or solar thermal without storage.

• Market changes affect the Quantity of Regional Resources Available for ancillary services: Balancing area consolidation or an Energy Imbalance Market which is being considered in the west would use resources across balancing areas, potentially obviating the need to add new resources to supply ancillary services.



What ancillary services can be provided by geothermal resources and which will likely be needed by load serving entities?

Geothermal resources can provide voltage control, regulation, load following or Energy Imbalance, spinning reserve, non-spinning reserve, replacement or supplemental reserve. However, since a geothermal resource's most valuable product is energy and ancillary services generally require making capacity available, owners of geothermal resources will have to determine when it makes sense to offer a resource for ancillary service instead of energy. The most likely ancillary service that is needed by Load Serving Entities (LSE) in which payment for the ancillary services could be in excess of energy payments is through regulation. Other ancillary services may be needed by the utility but geothermal developers would determine whether forgoing energy payments is worth the revenue received by offering these other services. For more information on the operational capabilities of geothermal resources see Appendix I.

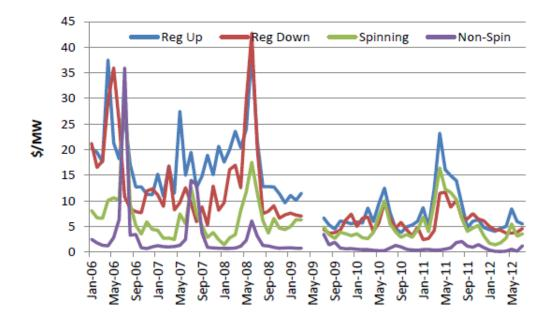
The CAISO is also considering a proposal to develop a flexible ramping product market, which is not classified as an ancillary service. The ramping product would be used to support high ramping conditions needed for high penetration levels of VERs. These products would be dispatched in real time using an economic bidding process to select the products. Geothermal project owners have to assess whether it makes sense to offer bids to provide ramping products.

Valuing Ancillary Services Attributes of Geothermal Resources

The CAISO publishes prices for four key ancillary services in its monthly Market Performance Reports. The compilation of hourly prices by day and month to the average annual prices presented below (both in graphical and tabular form) shows that ancillary services prices have been relatively volatile, although are somewhat less unpredictable after implementation of the MRTU. It also shows that Regulation Up tends to be the most valuable, followed by Regulation Down and Spin, while Non-Spin consistently shows the lowest value.







*Denotes partial year.



	Average Annual Ancillary Service Prices (\$/MW)			
	Reg Up	Reg Down	Spin	Non-Spin
2006	18.86	17.12	9.51	5.13
2007	16.55	9.84	4.98	3.49
2008	18.80	15.54	6.87	1.68
2009*	7.42	5.76	4.38	1.28
2010	6.73	5.63	4.44	0.60
2011	10.46	7.06	7.92	0.98
2012*	5.44	4.24	2.85	0.42

Table A3: CAISO Ancillar	y Service Annual	Average Prices
--------------------------	------------------	-----------------------

The CAISO's latest Market Performance Metric Catalog breaks ancillary services prices out in more detail to show the day ahead and real time average prices for the four ancillary services it buys. As with the historical monthly average ancillary services prices, Average Real-Time prices for each day in July and August 2012 shown in Figure A3 below for regulation up and down are the most highly valued ancillary service products. In addition, ancillary services

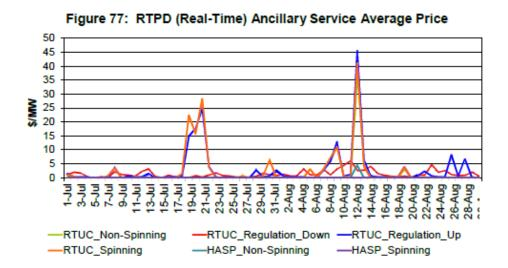


Figure A3: Real Time Ancillary Services Prices at the CAISO July and August 2012



prices during July and August 2012 were below \$10/ MW most of the time, with occasional spikes as

high as \$46/ MW.

Other independent system operators like PJM and ERCOT have markets for ancillary services and ancillary services values can be obtained, although each tends to define the services somewhat differently in terms of the time requirement, for example for ramp up or ramp down. In addition, most open access transmission tariffs include values for the various ancillary services that are offered by the balancing authority.

Current ancillary service values should be put in perspective. Figure 3 below shows that in economically robust times, ancillary service values were substantially higher. Furthermore, renewable energy penetration levels are relatively low today compared to future forecasts when there will be higher levels of renewable energy added to the electric system. It is likely that future ancillary services prices will be higher and perhaps quite volatile, but Aspen interviews indicate that no forecasting service produces insights for future ancillary service prices more than one or two years out because so many uncertainties impinge on price determination under dramatically changing grid conditions. However, one should expect that the range of prices seen historically represents a lower limit on the range of prices than in the future given the dramatic changes in system operations that are coming. In addition, the fact that these prices are so uncertain indicates that holding an option contract for future ancillary services has value. When history repeats itself and prices spike, the option value of flexibility will be high. Since geothermal projects can be operated flexibly and can offer a range of ancillary services, a geothermal project contract can be viewed as a contract with option value if it is negotiated to have operational flexibility. It should be noted that ancillary services will continue to have high values during certain days and certain time periods and relatively low prices during most periods.

Obtaining payment for ancillary services where there are not organized markets will likely be more difficult. For example, in Nevada there currently is no organized market and it will likely take some work to convince regulators that the incumbent utility should value and pay for ancillary services needed to support higher penetration levels of VERs in order to keep the cost of electric service for electricity consumers as low as possible. Getting paid for ancillary services in other venues will have to be addressed on a case-by-case basis.



How does a geothermal developer ensure that the ancillary service attributes of its generation resource are valued correctly and that they realize its value?

In an organized market, a geothermal developer will have to determine its options for selling ancillary services. A developer appears to have a couple of options: It can turn the ancillary service attributes of its resources over to the LSE assuming the LSE is willing to pay for them; and, it can also retain the ancillary service attributes and attempt to sell them in the market. This assumes regulations are in place to ensure that ancillary service attributes are fairly valued and that the PPAs can include terms that allow the ancillary service opportunities to be realized by the geothermal developer. It should be noted that the CPUC is currently evaluating the Least Cost Best Formula used for renewable energy procurement by the LSEs and considering whether to add ancillary service value and integration costs into this formula. There may also be other options.

As indicated above, for situations where there is not an organized market, local regulations will need to be modified to allow payment to geothermal developers for their ancillary services.

Conclusion

Ancillary Service Attributes:

Geothermal resources can provide ancillary services to support increasing penetration levels of renewable energy resources. A resource at the Puna Geothermal Venture facility in Hawaii is currently on AGC and providing a range of ancillary services on par with an oil-fired resource. Ancillary services that can be provided from geothermal resources include: Regulation, ramp up, ramp down energy imbalance, and voltage support. Also, since geothermal resources are synchronized to the electric grid they can provide system inertia and frequency response. Geothermal resources can be used to avoid the need for acquiring new expensive flexible resources to support higher penetration levels of renewable resources. In short, it is possible to use renewables to support VERs and this value should be incorporated into resource solicitation evaluations so that geothermal resources are appropriately valued in comparison to other resources.

Avoided Integration Costs:

Renewable energy resource alternatives can only be fairly compared if all costs for integrating each alternative are considered. Failure to include all integration costs blatantly discriminates against resources like geothermal resources that do not require integration support. Integration cost studies



capture part of the cost of integrating VERs but unfortunately even these costs are not accounted for in some procurement processes. In addition, many additional costs are neglected in the integration cost studies so even if the integration costs are included in the development of LCOE for resource alternatives, some costs that geothermal generation avoid are not included in the calculation. These costs can include: infrastructure and support for forecasting required by intermittent resources, expenses for addition gas transportation and supply arrangements to support flexible resources, increased wear and tear on existing generation and avoided transmission costs. The bottom line is the full integration cost should be considered when valuing various types of renewable energy resources for the purpose of selecting a resource portfolio that is truly Least Cost and Best Fit from the ratepayer perspective.

Avoided Gas System Costs:

Portfolios with high proportions of VERs will likely require substantial investments in new flexible generation even if existing renewables with flexibility capabilities like geothermal are used to help fill the ancillary services gap. Relying on substantial amounts of gas generation that will have uneven and sometimes unpredictable demand will require investments in the gas system that can ensure that the supply is available when and where it is needed. As explained above, the gas infrastructure and nomination process in place today needs to be improved to accommodate the demands created by VERs. To the extent more new geothermal and renewable resources with flexibility attributes are selected over VERs, the need for the gas investments will be diminished, deferred and perhaps even obviated. Thus, the avoided gas system costs associated with renewables with flexibility characteristics should be accounted for as RE resources are procured to fill RE open positions.

Avoided Transmission System Costs:

It takes about three times the transmission capacity to deliver the same amount of energy from a solar PV resource than from a geothermal resource. Unfortunately transmission corridors and transmission capacity are scarce and new transmission capacity is expensive to construct. In the future, the cost to develop transmission projects will increase and it will become much more difficult to get permits to construct transmission lines. Thus using existing capacity as fully as possible defers the need for expensive new transmission investment and resources with high capacity factors such as geothermal energy use transmission capacity more efficiently avoiding some costs of new transmission relative to VER-heavy portfolios.

